Q1 If you are interested in the prize draw leave your email address or phone number here and we will contact you if you win.Prize List preview:Ø Viking Scirocco Bike (frame to fit winner) worth £450 Sponsor: Engie and Cycle HubØ £30 Gift voucher from Lily Rose (Sea View St, Cleethorpes) Sponsor: Lily RoseØ £30 Gift voucher from Two Spotty Dogs (West St Mary's Gate Grimsby) Sponsor: Two Spotty DogsØ 6 x £25 gift vouchers - Smyths Toys Sponsor: NELC Ø Six Months Season Parking Permit worth £367 Sponsor: NELCØ 2x Ten day gym passes worth £10 each Sponsor: Lincs InspireØ 3x Annual garden waste subscriptions worth £35 each Sponsor: NELCØ Fishing Heritage Centre family day pass worth £12 Sponsor FHC You will be entered once for each section you complete. This means you could be entered up to 13 times.

Answered: 572 Skipped: 419

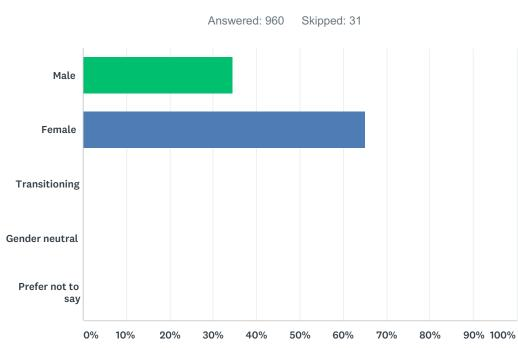
Q2 If you would you like the results of this survey and to be informed about consultations as they open, including next years Our Place, Our Future, please leave your email address here. You can easily unsubscribe at any time.

Answered: 418 Skipped: 573

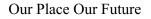
Q3 What is your postcode?

Answered: 894 Skipped: 97

Q4 What is your gender?



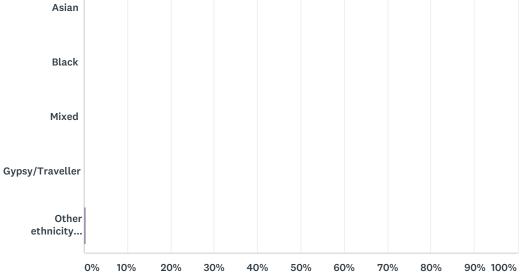
ANSWER CHOICES	RESPONSES
Male	34.58% 332
Female	65.00% 624
Transitioning	0.10% 1
Gender neutral	0.00% 0
Prefer not to say	0.31% 3
TOTAL	960



Q5 What is your ethnicity?

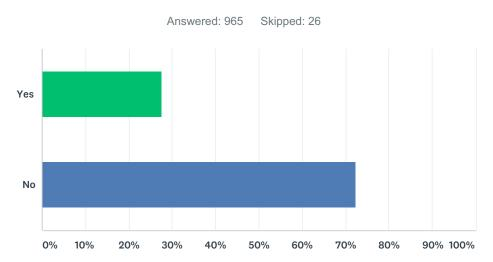
Answered: 963 Skipped: 28

White



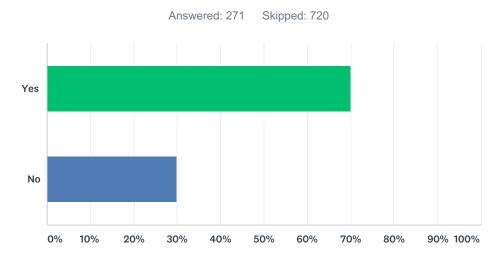
ANSWER CHOICES	RESPONSES	
White	98.55%	949
Asian	0.31%	3
Black	0.10%	1
Mixed	0.31%	3
Gypsy/Traveller	0.21%	2
Other ethnicity (please specify)	0.52%	5
TOTAL		963

Q6 Do you have any long-standing illness, disability or infirmity? - By long-standing we mean anything that has, or is likely to, affect you over a period of time?

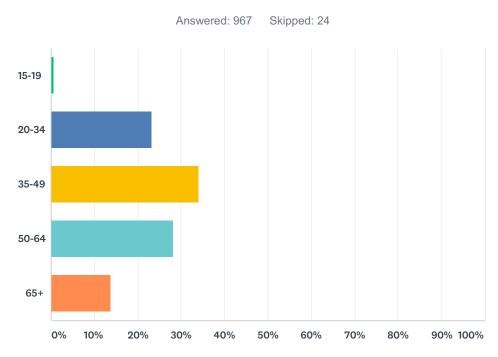


ANSWER CHOICES	RESPONSES	
Yes	27.67%	267
No	72.33%	698
TOTAL		965

Q7 Do any of your illnesses or disabilities limit your activities in any way?



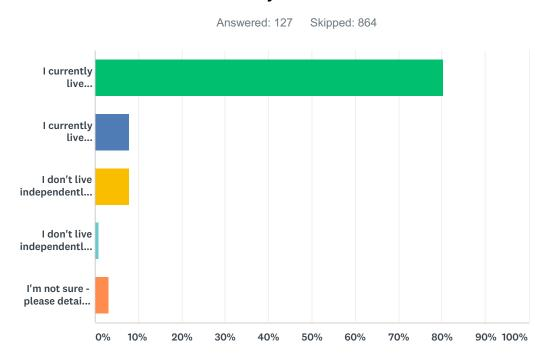
ANSWER CHOICES	RESPONSES	
Yes	70.11%	190
No	29.89%	81
TOTAL		271



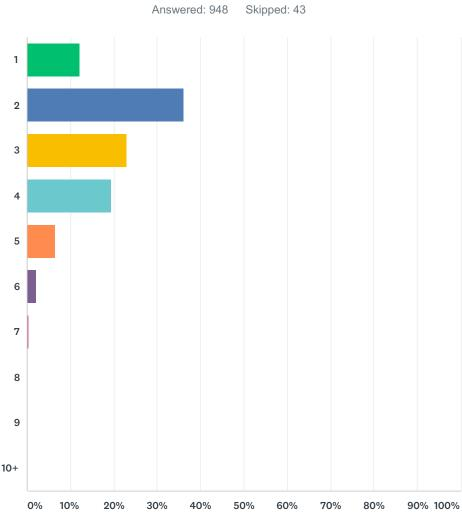
ANSWER CHOICES	RESPONSES	
15-19	0.72%	7
20-34	23.16%	224
35-49	34.13%	330
50-64	28.23%	273
65+	13.75%	133
TOTAL		967

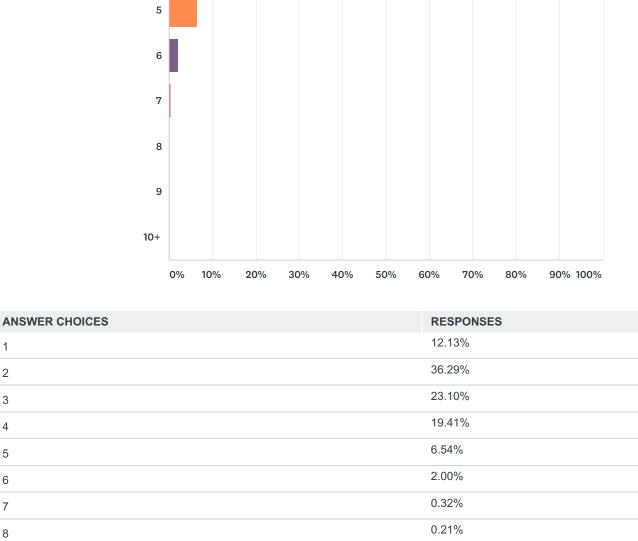
Q8 Which age bracket do you fit into?

Q9 We want to know and measure the percentage of older and vulnerable people who want to live independently who feel they are able to do so safely. (by living independently we mean living without being restricted by the support you need in all aspects of your life) Which best describes your situation?



ANSWER CHOICES	RESPONSES	
I currently live independently, fine and well	80.31%	102
I currently live independently but i feel vulnerable	7.87%	10
I don't live independently but feel that i could safely do so	7.87%	10
I don't live independently but feel that it would be unsafe to do so	0.79%	1
I'm not sure - please detail your situation	3.15%	4
TOTAL		127





10+

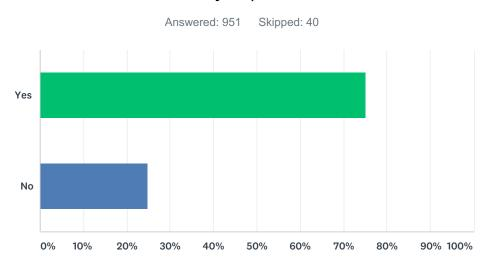
TOTAL

Q10 How many people live in your household?

0.00%

0.00%

Q11 Do you have any children? (it doesn't matter if they don't live with you)



ANSWER CHOICES	RESPONSES	
Yes	75.18%	715
No	24.82%	236
TOTAL		951

Q12 How old is each child?

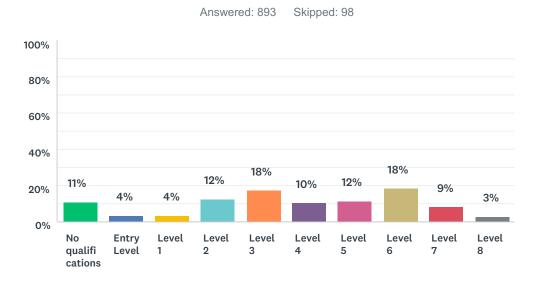
Answered: 689 Skipped: 302

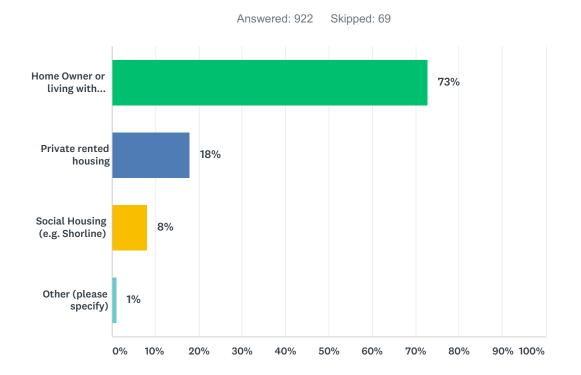
ANSWER CHOICES	AVERAGE NUMBER	TOTAL NUMBER	RESPONSES
Child 1 (youngest)	18	12,476	689
Child 2	22	11,307	514
Child 3	25	5,223	213
Child 4	27	1,686	63
Child 5	28	605	22
Child 6	30	356	12
Child 7	0	0	0
Child 8	0	0	0
Total Respondents: 689			

BASIC STATISTICS

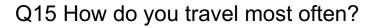
	MINIMUM	MAXIMUM	MEDIAN	MEAN	STANDARD DEVIATION	
Child 1 (youngest)	0.00	60.00	15.00	18.11		13.91
Child 2	0.00	55.00	20.00	22.00		13.68
Child 3	1.00	53.00	23.00	24.52		12.64
Child 4	6.00	59.00	26.00	26.76		12.50
Child 5	12.00	51.00	25.50	27.50		11.56
Child 6	14.00	52.00	27.00	29.67		12.25
Child 7	0.00	0.00	0.00	0.00		0.00
Child 8	0.00	0.00	0.00	0.00		0.00

Q13 What is your highest level qualification? Qualifications/Level list (opens in new window)

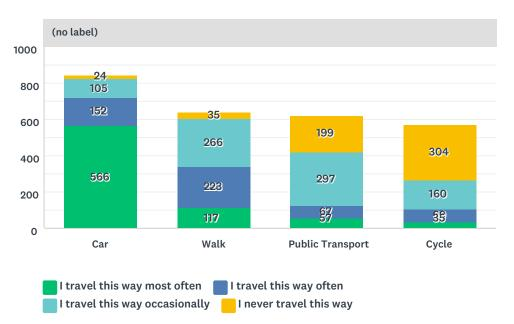




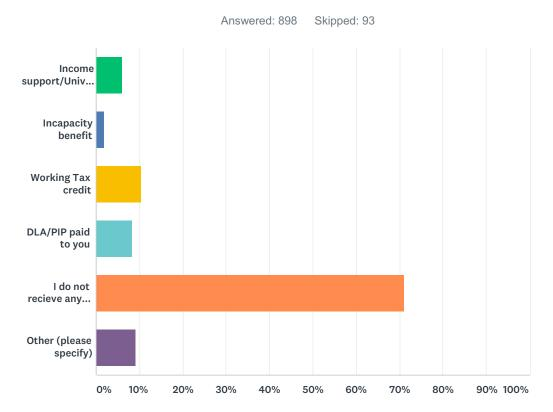
Q14 Which of the following best describes your accommodation?



Answered: 908 Skipped: 83



Q16 Do you receive any of the following benefits? (tick all that apply)



ANSWER CHOICES	RESPONSES	
Income support/Universal credit Jobseekers Allowance	6.12%	55
Incapacity benefit	1.78%	16
Working Tax credit	10.47%	94
DLA/PIP paid to you	8.35%	75
I do not recieve any benefits	71.05%	638
Other (please specify)	9.13%	82
Total Respondents: 898		

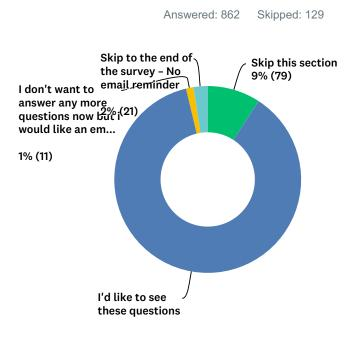
Q17 We want to know how you like to describe yourself. Please select which of the following describes you well:



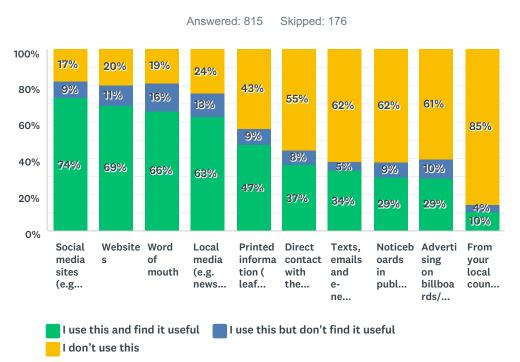
Currently 🛛 📕 I wish i could be

	CURRENTLY	I WISH I COULD BE	TOTAL RESPONDENTS	
Family oriented	97.22%	2.78%		
	804	23		827
Green (environmentally friendly)	85.00%	15.41%		
	629	114		740
Modern	90.13%	9.87%		
	612	67		679
Traditional	92.68%	7.32%		
	582	46		628
Community minded	78.98%	21.02%		
	571	152		723
Free thinker	86.11%	14.20%		
	564	93		655
Adventurous	61.62%	38.69%		
	395	248		641
Leader	62.23%	38.45%		
	369	228		593
Follower	68.30%	32.68%		
	209	100		306
Rebel/ non- conformist	48.86%	51.39%		
	193	203		395

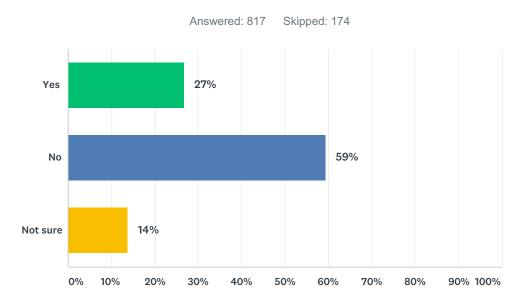
Q18 This section is about how you access public services and their information. These include the police, CCG (local NHS) and the council. It should take 5 minutes to complete. If you would prefer not to answer these questions please select skip. (you will get this option throughout this survey)



Q19 How do you currently find out about the work that's happening in North East Lincolnshire?



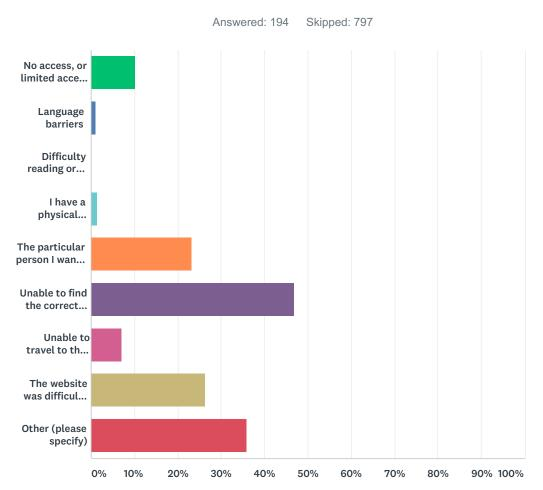
Q20 Have you ever wanted to make contact with any service in North East Lincolnshire and not been able to?



Q21 Which service was it

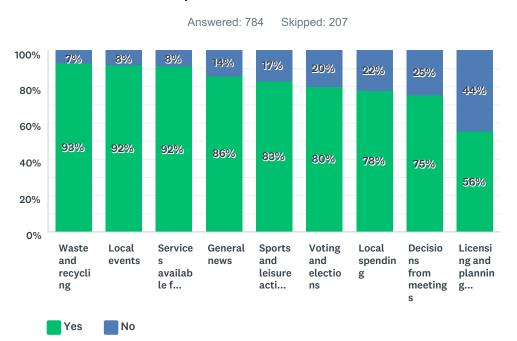
Answered: 194 Skipped: 797

Q22 For which of the following reasons, if any, were you unable to make contact?

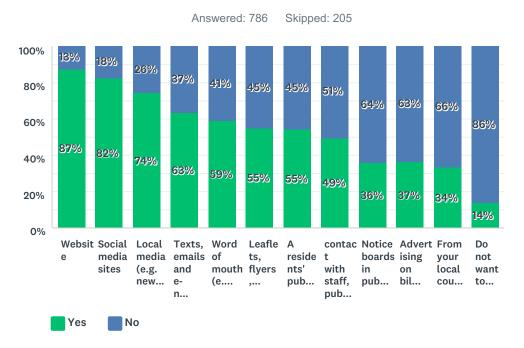


ANSWER CHOICES	RESPONSES	
No access, or limited access, to the internet	10.31%	20
Language barriers	1.03%	2
Difficulty reading or writing	0.00%	0
I have a physical disability or illness	1.55%	3
The particular person I wanted to speak to was not available	23.20%	45
Unable to find the correct department responsible for the service	46.91%	91
Unable to travel to the offices	7.22%	14
The website was difficult to use	26.29%	51
Other (please specify)	36.08%	70
Total Respondents: 194		

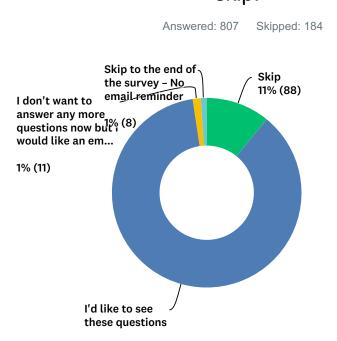
Q23 What sort of information might you be interested in receiving from public services?

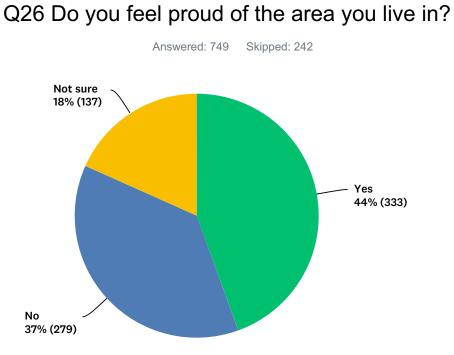


Q24 What are your preferred choices for receiving information about services provided in North East Lincolnshire, in the future:

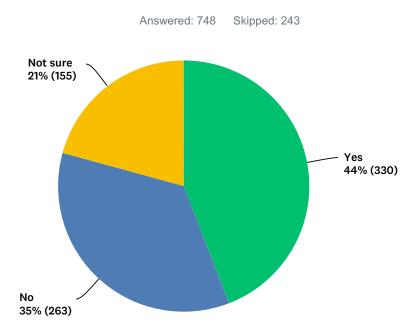


Q25 We have growth plans for the borough over the next 15 years, including 13,000 new homes and delivery of around of 8,800 new jobs. The quality of our place is a key element in delivering this and we welcome your views. These questions are around what our town centres should offer, how they help digital and transport connectivity and how we can make it attractive to tourists. This section should take 4 minute to complete.If you would prefer not to answer these questions please select skip.

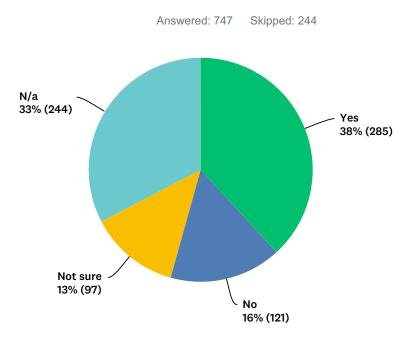




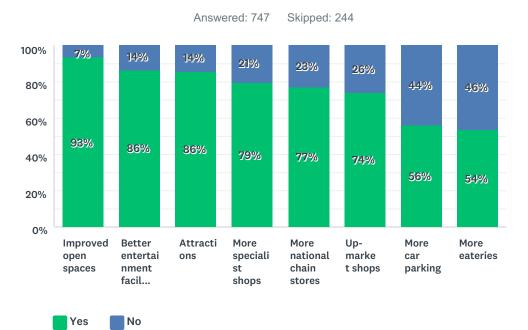
Q27 Do you feel proud to live in North East Lincolnshire?



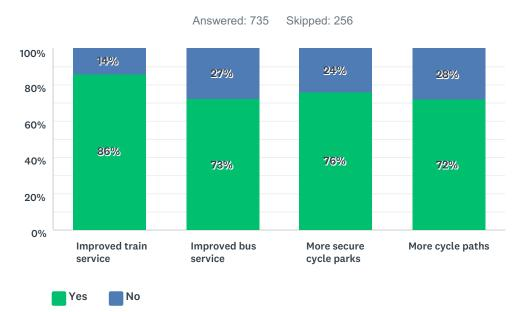
Q28 Do you feel proud to work in North East Lincolnshire?



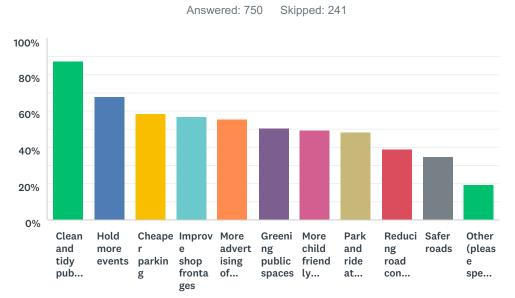
Q29 What you would like to see more of in the town centres?



Q30 What would you like to see to improve transport links?

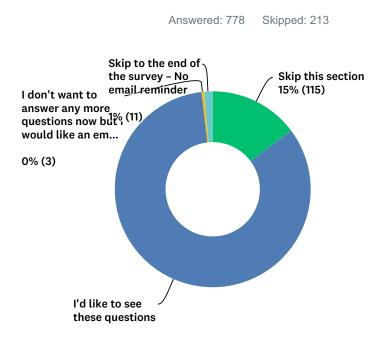


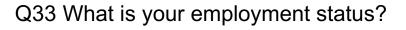
Q31 What should we do to attract more visitors to North East Lincolnshire?

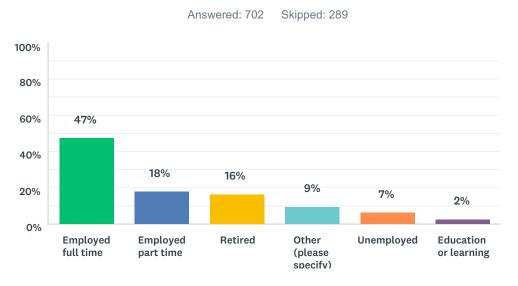


ANSWER CHOICES	RESPONSES	
Clean and tidy public spaces	87.47%	656
Hold more events	67.87%	509
Cheaper parking	58.67%	440
Improve shop frontages	57.07%	428
More advertising of events/area	55.73%	418
Greening public spaces	50.53%	379
More child friendly areas	49.60%	372
Park and ride at events	48.40%	363
Reducing road congestion	39.20%	294
Safer roads	34.80%	261
Other (please specify)	19.47%	146
Total Respondents: 750		

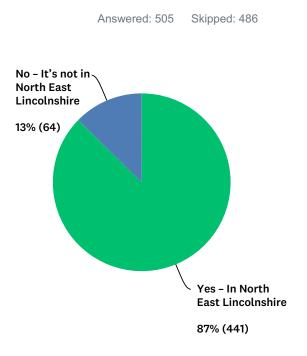
Q32 The skills we develop and the qualifications that we gain are an important influence on our career choices and changes. If job training in North East Lincolnshire is in line with local job opportunities, local employment will increase. This will also reduce the number of people needed from other areas to work in North East Lincolnshire. In addition, it will help to stop skilled and educated workers leaving North East Lincolnshire – commonly known as 'brain drain'. This section should take 3 minutes to complete. If you would prefer not to answer these questions please select skip.

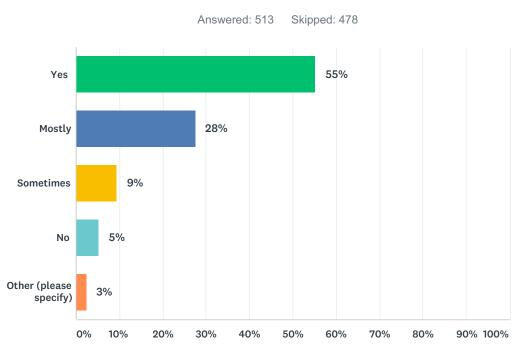






Q34 Is your current job based in North East Lincolnshire?

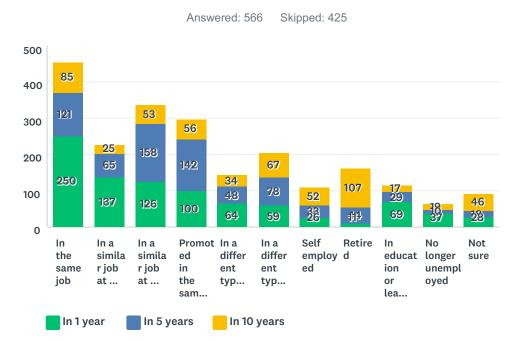




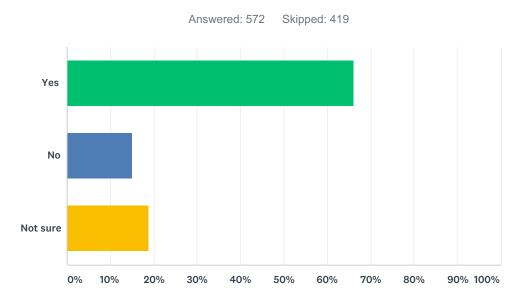
Our Place Our Future

Q35 Are you happy with your current job?

Q36 Where would you like to be in the future? (tick one per column)

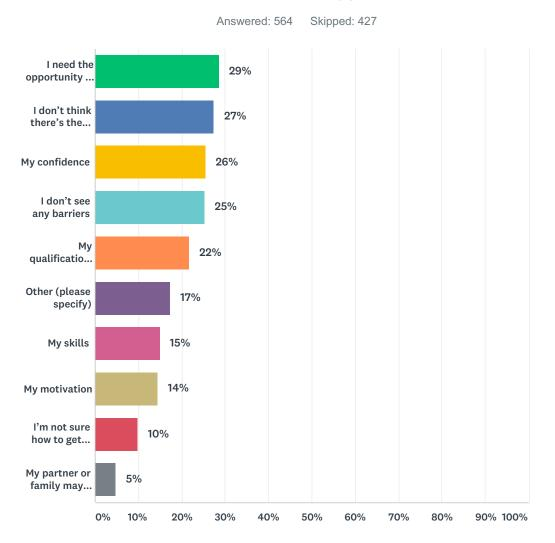


Q37 Thinking about how you answered the last question, Do you see yourself working in North East Lincolnshire in 5 years' time?



ANSWER CHOICES	RESPONSES	
Yes	66.08%	378
No	15.03%	86
Not sure	18.88%	108
TOTAL		572

Q38 Thinking about where you would like to be in 5 years, which of the following might stop you from achieving any of these goals. (Please tick all that apply)

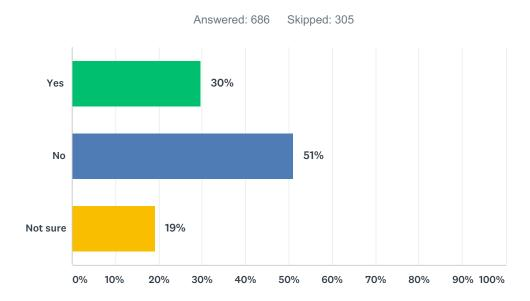


38 / 152

Q39 You said that you don't think there's the opportunity to reach your 5 year goal locally. Have you explored this fully to see if there's the opportunity to do it locally/what's missing from the local economy/training for you to achieve your goals?

Answered: 50 Skipped: 941

Q40 Do you feel that you would like to or need to access learning?



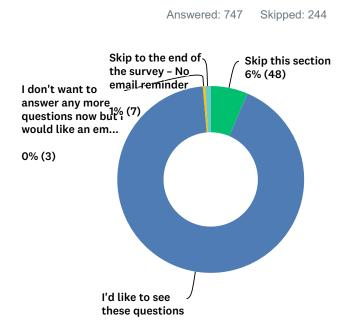
Q41 What learning would you like to access?

Answered: 186 Skipped: 805

Q42 Is there a reason for not wanting or needing to access learning?

Answered: 274 Skipped: 717

Q43 The following questions are around how safe you feel, whether crime has increased or decreased this year and what crime you would like the Community Safety Partnership to focus on tackling in the next year. This section should take about 8 minutes to complete. If you would prefer not to answer these questions please select skip.



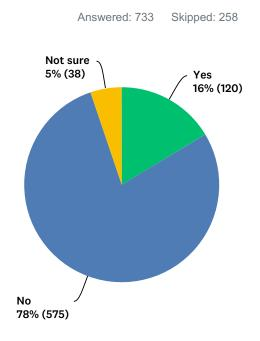
Q44 To what extent would you agree or disagree that the police in your local area:

Answered: 738 Skipped: 253

	STRONGLY AGREE	AGREE	NEITHER AGREE OR DISAGREE	DISAGREE	STRONGLY DISAGREE	TOTAL
Can be relied on to be there when you need them?	4% 32	21% 154	35% 261	29% 212	10% 77	736
Are dealing with the things that matter most to people in the community?	4% 28	21% 154	38% 281	29% 211	8% 61	735
Seek residents' views about the issues in the community?	5% 33	16% 118	35% 256	32% 237	12% 89	733
Know the different groups of people in my area (E.g. single mums, working households, families	3% 24	14% 105	53% 386	20% 148	9% 66	729

etc)

Q45 Do you know who your local policing team are? (This would be your local officer or PCSO)

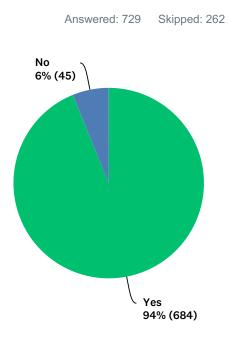


Q46 Would you agree or disagree that they are:

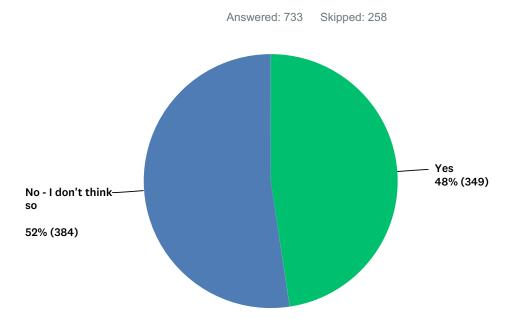
Answered: 124 Skipped: 867

	STRONGLY AGREE	AGREE	NEITHER AGREE OR DISAGREE	DISAGREE	STRONGLY DISAGREE	TOTAL
Where they need to be	9% 11	31% 38	37% 46		5% 6	124
On duty at the right time	9% 11	27% 33	41% 5 [.]		6% 7	123
Easily contactable	11% 14	35% 44	27% 34		4% 5	124
Using social media effectively	13% 16	23% 27	48% 57		4% 5	120

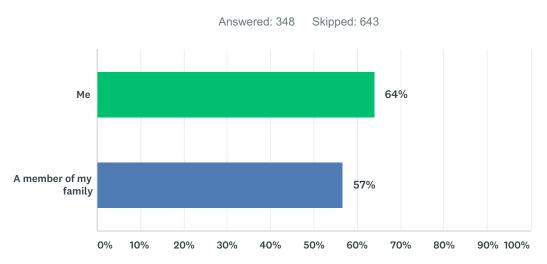
Q47 Are you concerned about crime and anti-social behaviour in North East Lincolnshire?



Q48 Have you or a member of your family been affected by crime or anti social behaviour in the last 12 months within North East Lincolnshire?

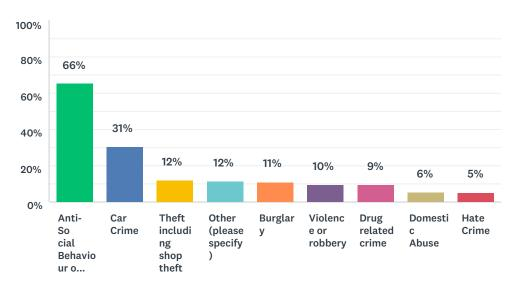


Q49 Who did it affect?

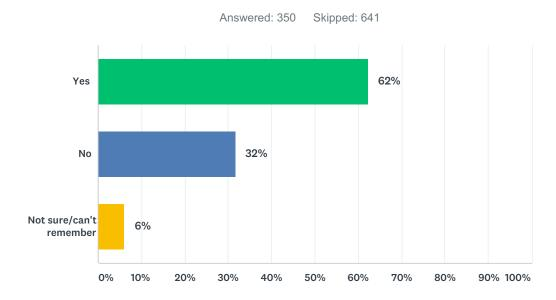


Q50 Which types of crime was it?

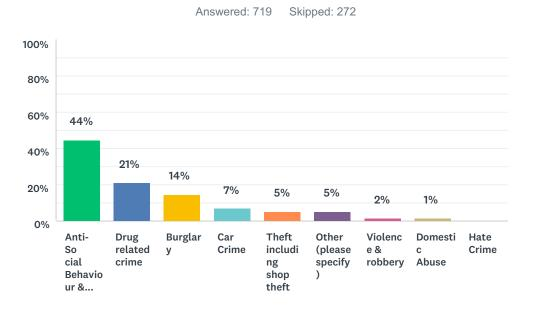
Answered: 349 Skipped: 642



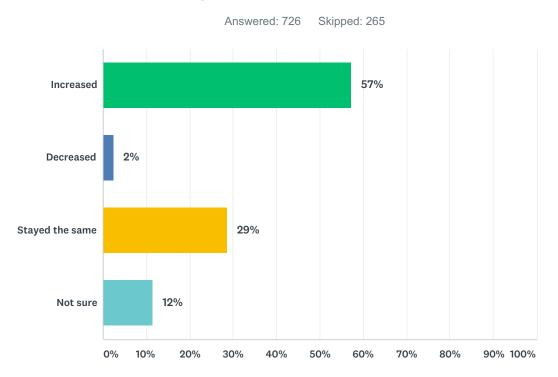
Q51 Did you report this to the police or neighbourhood services?



Q52 What type of crime do you feel has the biggest impact on your area?



Q53 Do you think the level of crime & anti-social behaviour in your area during the past 12 months has:

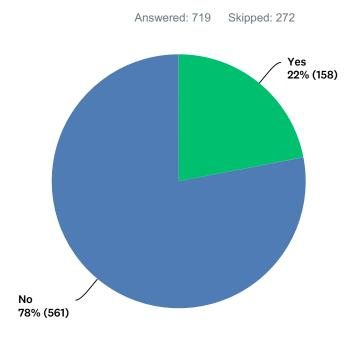


Q54 In your opinion how much of a problem is there in your local area with:

Answered: 726 Skipped: 265

	NOT A PROBLEM AT ALL	NOT A VERY BIG PROBLEM	FAIRLY BIG PROBLEM	VERY BIG PROBLEM	DON'T KNOW	TOTAL
Drug related crime and disorder	7% 48	23% 170	28% 205	28% 201	14% 101	725
Alcohol related crime and disorder	7% 48	32% 232	31% 224	19% 140	11% 76	720
Violent Crime (e.g. Physical Assault)	10% 73	40% 288	26% 187	9% 68	15% 105	721

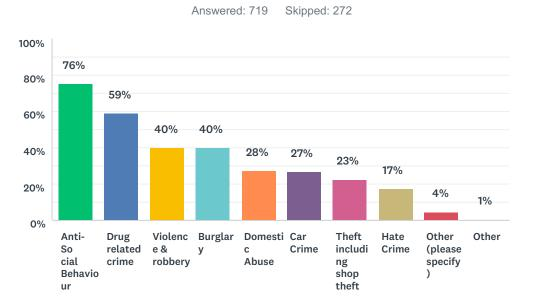
Q55 Have you ever seen a friend or family member take an illegal drug?



Q56 Which of the following have you seen used?



Q57 Below is a list of crimes which occurred in North East Lincolnshire in 2016/17. Please tick the crime / crimes you feel Safer & Stronger Communities Partnership should prioritise moving forward? (please be aware that this is a weighted question - the more boxes you tick the less influence they will have.)



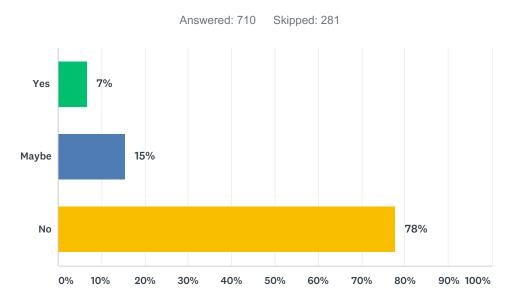
57 / 152

Q58 How safe do you feel:

Answered: 717 Skipped: 274

	VERY SAFE	SAFE	NOT VERY SAFE	NOT AT ALL SAFE	TOTAL
In your local area during the day?	31% 220	59% 424	9% 65	1% 7	716
In your local area during the night?	8% 58	46% 326	34% 240	13% 92	716
In your home?	38% 268	57% 405	5% 38	0% 2	713

Q59 Would you say that there are situations where physical force or emotional control can be justified by a partner/family member?

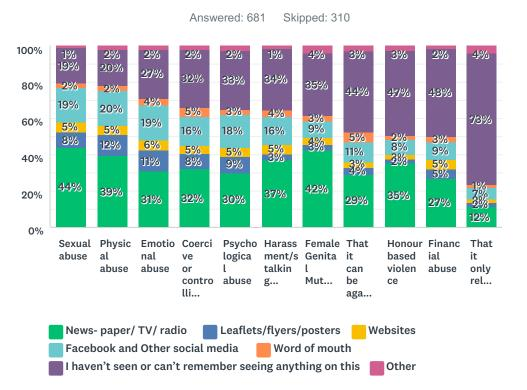


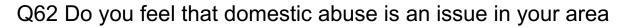
Q60 What would this be?

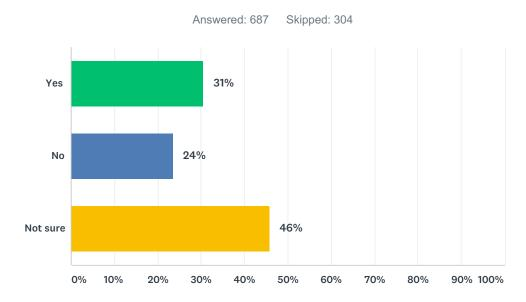
Answered: 111 Skipped: 880

60 / 152

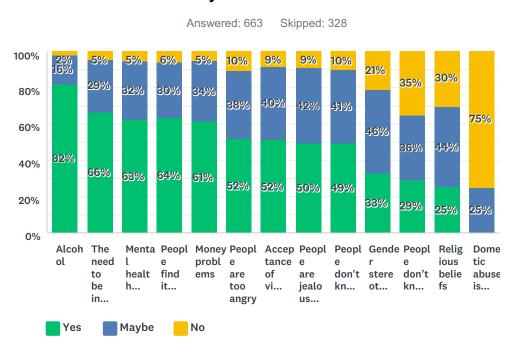
Q61 We are currently raising awareness across the community about domestic abuse and the support available. Have you seen any information on the following aspects of domestic abuse advertised anywhere and if so, what was it on? (if you have seen information in more than one place, just tell us where you saw it last)







Q63 Which of the following do you feel contributes to domestic abuse in your area?



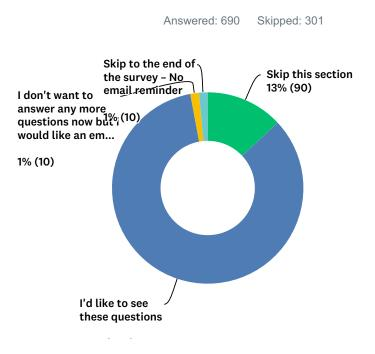
Q64 If you think you might be interested in helping us to understand people's views and helping to reduce domestic abuse locally please leave your email address here:

Answered: 87 Skipped: 904

Q65 Is there anything else you would like to tell us about the subject of domestic abuse, such as how we could reduce it in the area or how we can get more people to report issues?

Answered: 109 Skipped: 882

Q66 These questions cover whether you feel you can rely on the Police and how well they are dealing with important things within your area. It also covers how much confidence you have in the other areas of criminal justice like courts, prisons, probation and youth offending. This section should take 2 minutes to complete. If you would prefer not to answer these questions please select skip.



Q67 Thinking about each component organisation in the Criminal Justice System in turn, how CONFIDENT are you in the:

	VERY CONFIDENT	CONFIDENT	NOT VERY CONFIDENT	DON'T KNOW/NOT SURE	TOTAL
Local Police	5%	43%	48%	5%	
	28	260	293	30	611
Local Crown Prosecution Service	3%	25%	53%	18%	
(CPS)	19	153	327	113	612
Local Courts	3%	26%	54%	17%	
	20	163	330	103	616
Local Prisons	3%	27%	36%	34%	
	16	165	223	209	613
Local Probation Service	3%	18%	44%	36%	
	16	111	269	219	615
Local Youth Offending Service	2%	17%	50%	30%	
-	15	105	310	185	615

Answered: 617 Skipped: 374

Q68 Thinking about the following organisations in the Criminal Justice System, how EFFECTIVE are the:

	VERY EFFECTIVE	EFFECTIVE	NOT VERY EFFECTIVE	DON'T KNOW/NOT SURE	TOTAL
Local Police	5%	37%	49%	9%	
	28	229	299	57	613
Local Crown Prosecution Service	3%	22%	50%	25%	
(CPS)	16	136	309	151	612
Local Courts	2%	21%	53%	23%	
	14	129	325	142	610
Local Prisons	2%	22%	38%	37%	
	15	136	235	225	611
Local Probation Service	2%	16%	44%	38%	
	14	98	265	232	609
Local Youth Offending Service	2%	16%	46%	36%	
-	10	96	282	219	607

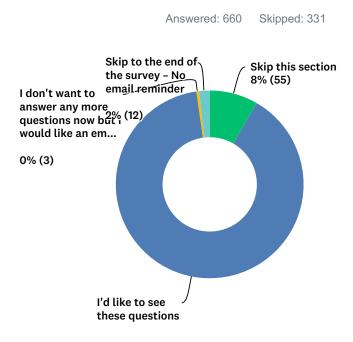
Answered: 613 Skipped: 378

Q69 Thinking about the following organisations in the Criminal Justice System, how FAIR are the:

	VERY FAIR	FAIR	NOT VERY FAIR	DON'T KNOW/NOT SURE	TOTAL
Local Police	12%	48%	16%	24%	
	71	293	95	147	606
Local Crown Prosecution Service (CPS)	5%	32%	26%	37%	
	30	192	158	224	604
Local Courts	6%	28%	29%	37%	
	39	172	173	221	605
Local Prisons	5%	26%	14%	55%	
	32	155	86	332	605
Local Probation Service	4%	26%	17%	53%	
	25	158	101	321	605
Local Youth Offending Service	5%	25%	17%	53%	
-	30	152	104	317	603

Answered: 609 Skipped: 382

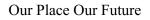
Q70 These questions are about the behaviour you see from other drivers, cyclists and pedestrians on our roads. There are also additional questions for young drivers, cyclists and parents. This section should take around 4 minutes. If you would prefer not to answer these questions please select skip.



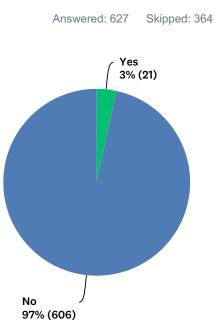
Q71 Please choose how often you feel the following issues happen in your area?

Answered: 632 Skipped: 359

	HAPPENS OFTEN	DOESN'T HAPPEN OFTEN	VERY RARELY HAPPENS	NEVER HAPPENS	NOT SURE	TOTAL
Speeding	79%	16%	4%	1%	1%	2 24
	496	98	24	5	8	631
Driving while using a mobile phone	78%	10%	4%	1%	7%	
	490	63	27	5	44	629
Unsafe behaviour from drivers	72%	20%	7%	0%	1%	
	454	124	45	3	6	632
Unsafe behaviour from cyclists	57%	26%	13%	1%	3%	
	359	161	80	7	22	629
Unsafe behaviour from pedestrians	36%	39%	20%	3%	2%	
	226	245	124	18	15	628
Driving whilst under the influence of drink or drugs	34%	14%	6%	1%	45%	
	211	91	40	6	280	628
Driving without insurance	32%	11%	6%	0%	51%	
	201	69	36	2	318	626
Drivers or passengers failing to wear seat-belts –	23%	23%	14%	4%	37%	
include children incorrectly fastened	141	141	89	22	233	626

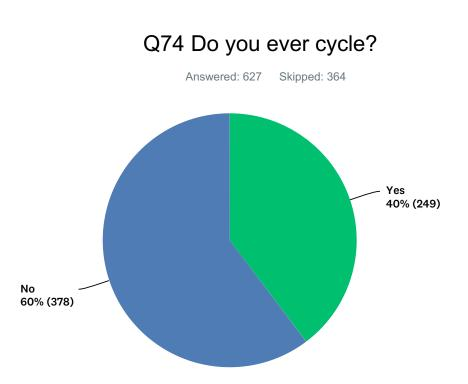


Q72 Are you a young driver? (under 24 years of age)



Q73 As a young driver what are you worried about when it comes to driving safely?

	YES - I'M WORRIED ABOUT THIS	MAYBE/I'D NEVER REALLY THOUGHT ABOUT IT	NO - I'M NOT WORRIED ABOUT THIS	TOTAL
Insurance premium going up	78% 18	4% 1	17% 4	23
losing your car if not fully comprehensive	43% 10	13% 3	43% 10	23
Convicted of dangerous driving	22% 5	22% 5	57% 13	23
Killing someone	27% 6	41% 9	32% 7	22
Causing loss of a limb (like a hand, arm or leg)	30% 7	35% 8	35% 8	23
Causing a mental illness	27% 6	27% 6	45% 10	22
Convicted of driving under the influence of drink and drugs	9% 2	18% 4	73% 16	22
Points/fine for speeding	50% 11	18% 4	32% 7	22
Starting from the beginning after losing licence	41% 9	18% 4	41% 9	22
Nothing	0% 0	21% 3	79% 11	14

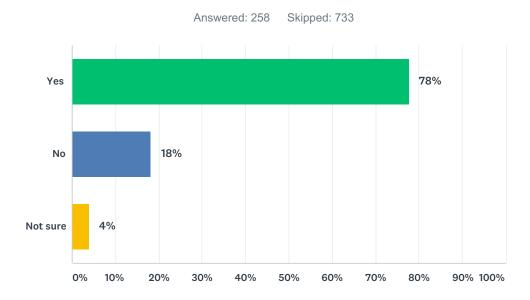


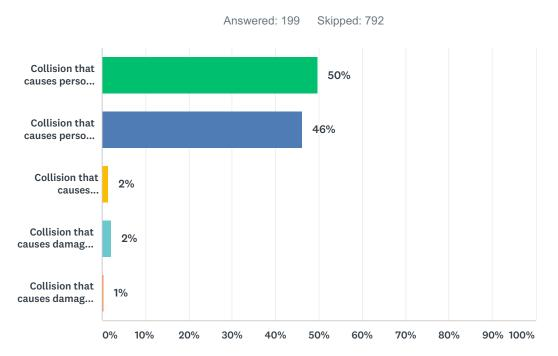
Q75 Is there anything that stops you cycling or puts you off? Please tell us your main reasons for not cycling.

Answered: 519 Skipped: 472

ANSWER CHOICES	RESPONSES	
Main reason	99.42%	516
Other reason	47.21%	245
Other reason	21.00%	109
Other reason	7.32%	38
Other reason	2.89%	15
Other reason	1.35%	7

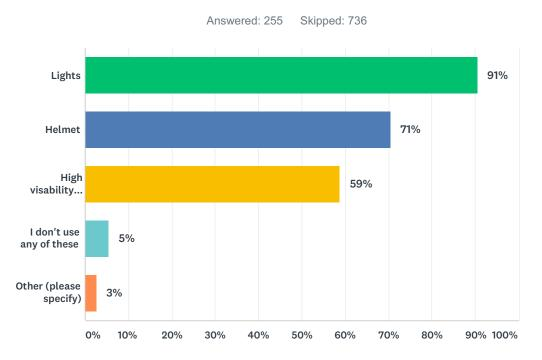
Q76 Do you worry about being involved in an accident while cycling?



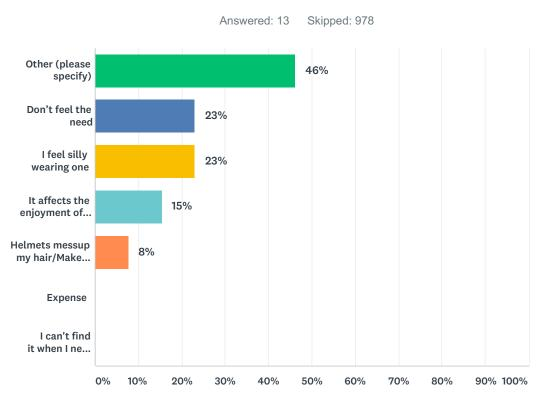


Q77 What are you most concerned about in particular?

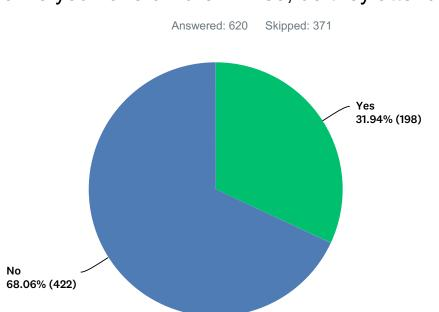




Q78 What safety equipment do you use?

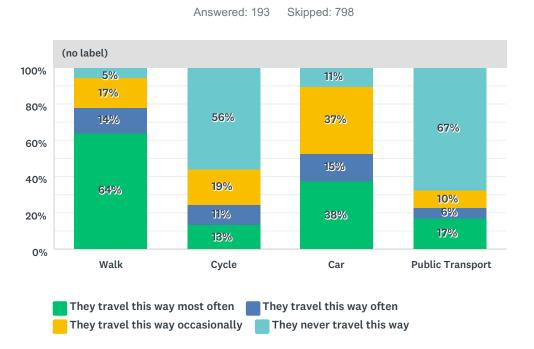


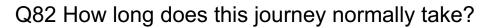
Q79 Why don't you use any safety equipment?

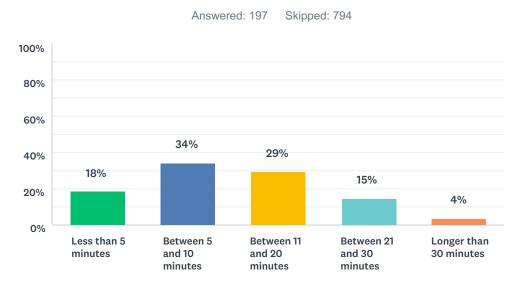


Q80 Do you have children? If so, do they attend school?

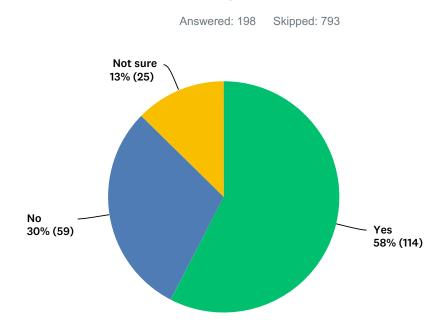
Q81 How do your children usually travel to school? (if your children access more than one school please answer for the school furthest away)



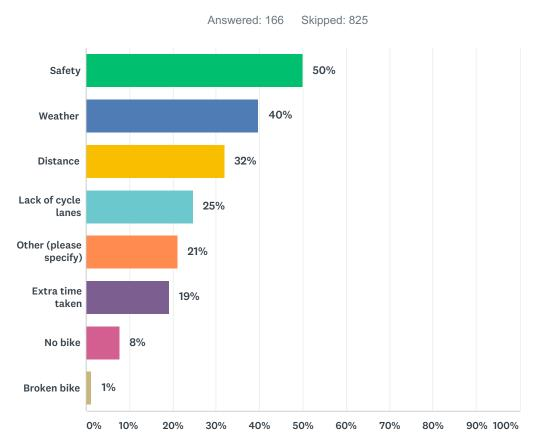




Q83 Would you encourage your children to cycle or walk more often after knowing the above?

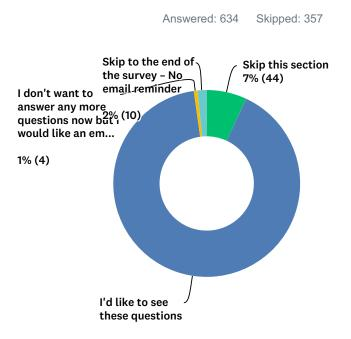


Q84 Are there any barriers that stop your children from cycling or walking to school? (tick all that apply)

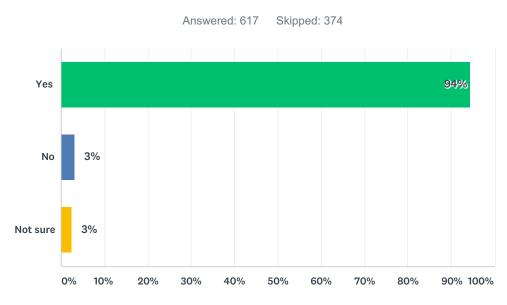


ANSWER CHOICES	RESPONSES	
Safety	50%	83
Weather	40%	66
Distance	32%	53
Lack of cycle lanes	25%	41
Other (please specify)	21%	35
Extra time taken	19%	32
No bike	8%	13
Broken bike	1%	2
Total Respondents: 166		

Q85 The next few questions are about how you look after your health, where you get advice and information from and whether anything prevents you from looking after your health. This section should take about 2 minutes to complete. If you would prefer not to answer these questions please select skip.

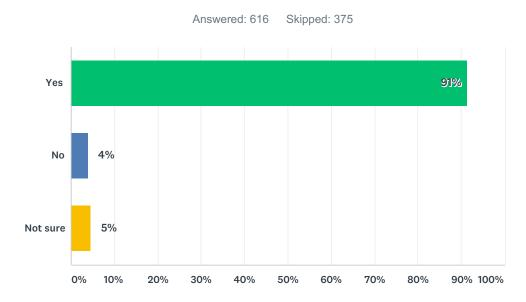


Q86 Self-care is about recognising health problems, taking care of minor ailments or injuries yourself and knowing when to seek medical advice. It's also about knowing how you can stay as healthy as possible with an existing health problem. Having read this, are you confident about knowing how to look after yourself?

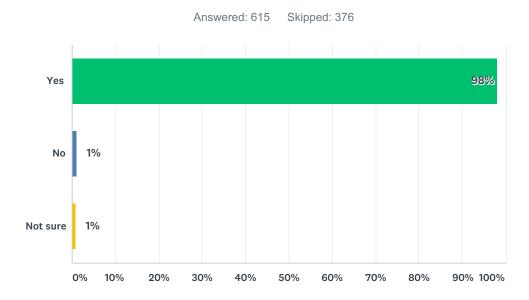


ANSWER CHOICES	RESPONSES	
Yes	94% 58	82
No	3%	19
Not sure	3%	16
TOTAL	6	17

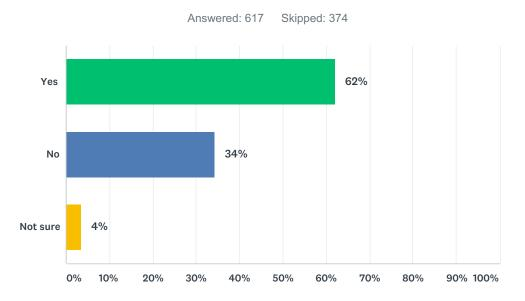
Q87 Do you know where to find advice and help about looking after yourself?

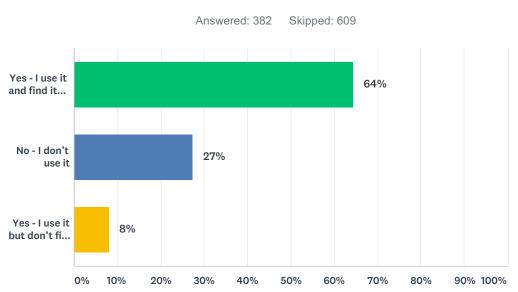


Q88 Do you agree that having a healthy lifestyle is part of taking care of yourself?



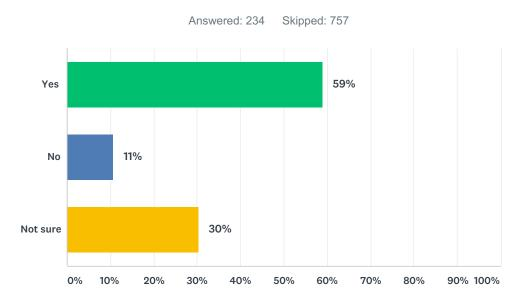
Q89 The NHS Website called "Choices" has lots of advice and information on it, including how to access health services such as doctors and dentists and information about different health conditions. Were you aware of this website before now?



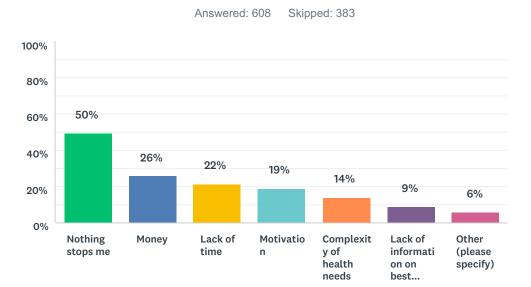


Q90 Do you use it and find it helpful for advice?



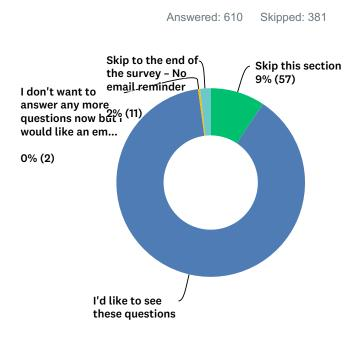


Q92 What sorts of things prevent you from looking after your own or your families' health? (please tick all that apply)

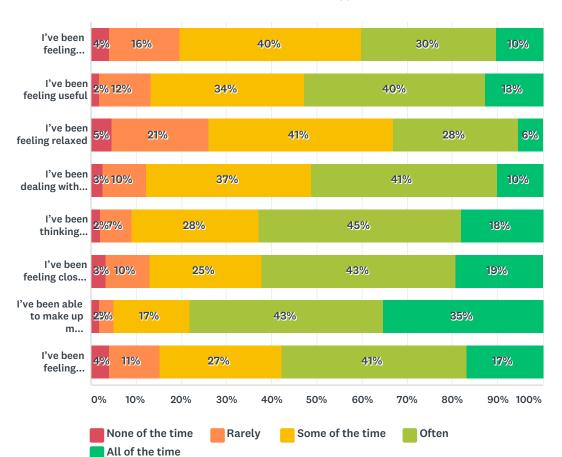


ANSWER CHOICES	RESPONSES	
Nothing stops me	50%	301
Money	26%	157
Lack of time	22%	132
Motivation	19%	116
Complexity of health needs	14%	86
Lack of information on best options	9%	54
Other (please specify)	6%	35
Total Respondents: 608		

Q93 The following questions are around your lifestyle, how you have been feeling recently and the support that you access. This section should take about 5 minutes to complete. If you would prefer not to answer these questions please select skip.



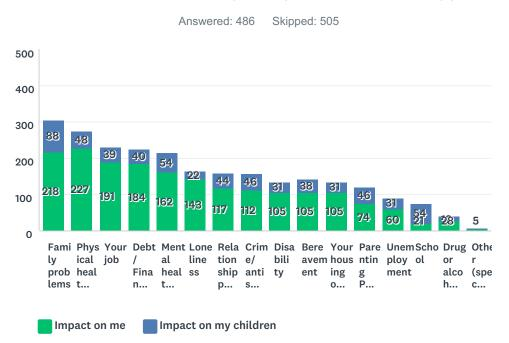
Q94 Below are some statements about feelings and thoughts. Please tick the box that best describes your experience of each over the last 2 weeks (tick one per row).

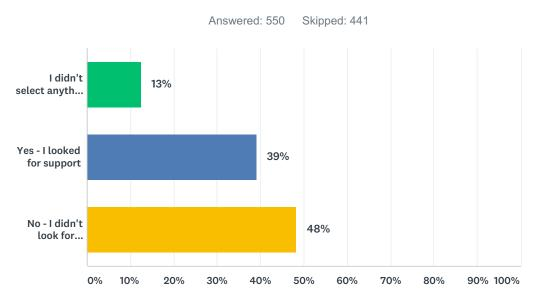


Answered: 583 Skipped: 408

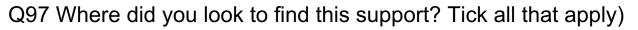
	NONE OF THE TIME	RARELY	SOME OF THE TIME	OFTEN	ALL OF THE TIME	TOTAL
I've been feeling optimistic about the future	4%	16%	40%	30%	10%	
	23	91	233	173	59	579
l've been feeling useful	2%	12%	34%	40%	13%	
	10	67	196	233	73	579
I've been feeling relaxed	5%	21%	41%	28%	6%	
	27	124	237	160	32	580
I've been dealing with problems well	3%	10%	37%	41%	10%	
	15	56	212	239	58	580
I've been thinking clearly	2%	7%	28%	45%	18%	
	12	40	164	259	105	580
I've been feeling close to other people	3%	10%	25%	43%	19%	
	19	56	144	248	112	579
I've been able to make up my own mind	2%	3%	17%	43%	35%	
about things	10	19	98	249	205	581
I've been feeling satisfied with my life	4%	11%	27%	41%	17%	
- · · ·	23	65	156	238	98	580

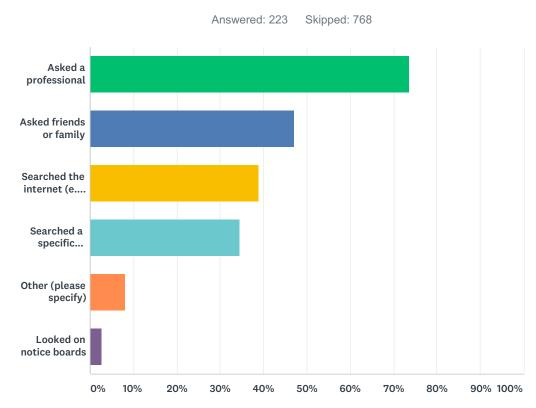
Q95 Have any of the following situations had a bad impact on you or your children in the last year (tick all that apply)



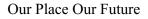


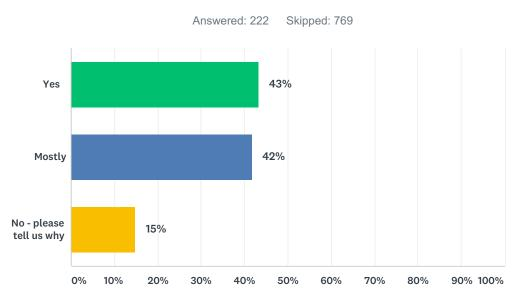
Q96 Did you look for any support on this/these?





ANSWER CHOICES	RESPONSES	
Asked a professional	73.54%	164
Asked friends or family	47.09%	105
Searched the internet (e.g. google or Bing)	39.01%	87
Searched a specific website (e.g. council or NHS)	34.53%	77
Other (please specify)	8.07%	18
Looked on notice boards	2.69%	6
Total Respondents: 223		





Q98 Did you get the support you needed?

Q99 Where did you get support from

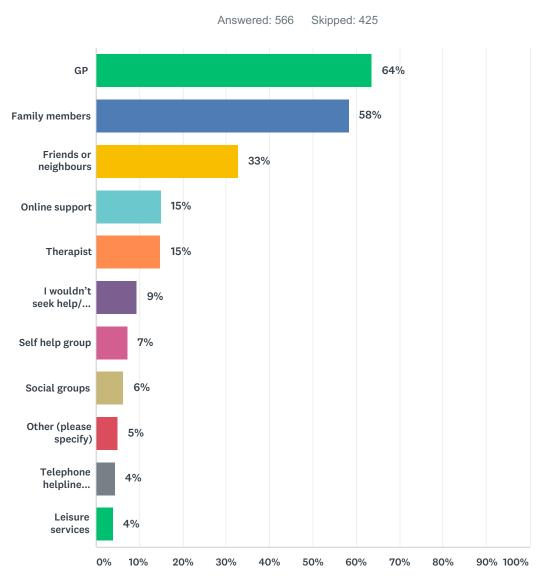
Answered: 181 Skipped: 810

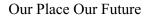
99 / 152

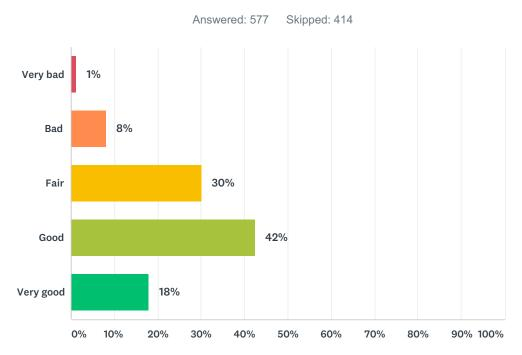
Q100 Why not?

Answered: 203 Skipped: 788

Q101 If you felt low for a long time, who would you seek help and advice from? (tick all that apply)

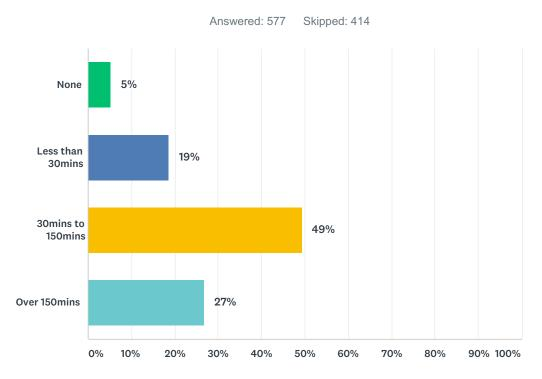






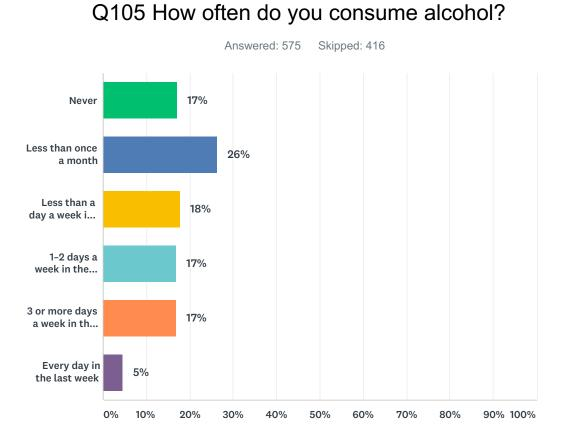
Q102 How is your health in general?

Q103 How many minutes of moderate activity have you done in the last week? E.g. moderate activity is where you raise your heart rate and feel a little out of breath (including gardening, cycling, running, gym, housework, walking)



Q104 How many portions of fruit and/ vegetables did you eat yesterday? Please include all fresh, frozen, raw, dried or tinned, fruit juices and smoothies but do not include any potatoes you ate.

Answered: 566 Skipped: 425



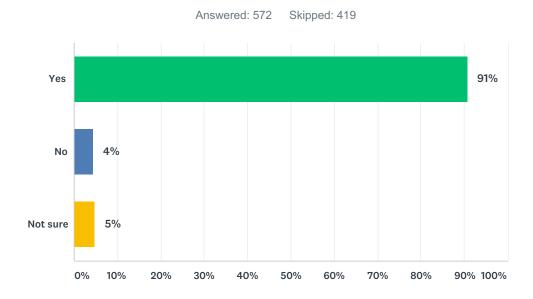
105 / 152

Q106 Have you ever smoked?

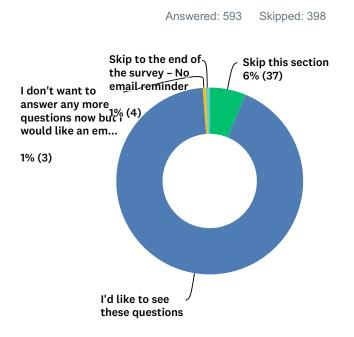
Answered: 548 Skipped: 443

	TOBACCO E.G CIGARETTES, CIGARS ETC	E-CIGARETTES, VAPE STICK	TOTAL RESPONDENTS
Current smoker	70% 61	37% 32	87
Ex-smoker (i.e. used to smoke cigarettes regularly - at least one cigarette daily)	97% 182	7% 13	187
Never smoked (i.e. never smoked cigarettes regularly)	97% 293	79% 240	303

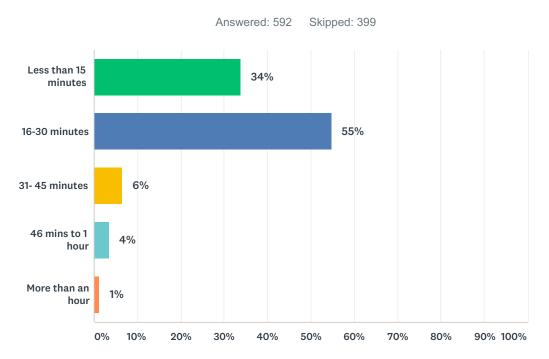
Q107 Would you support a smoke free zone in and around children's play areas?



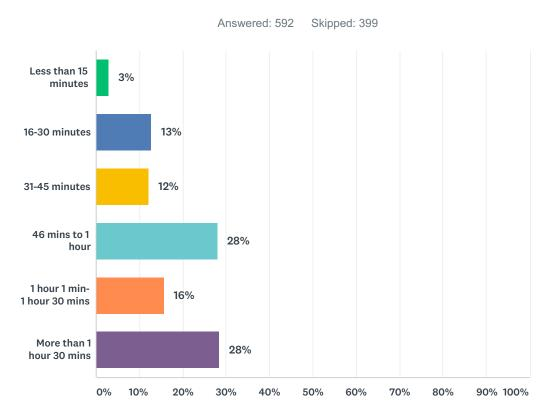
Q108 This section should take less than 1 minute. If you would prefer not to answer these questions please select skip.



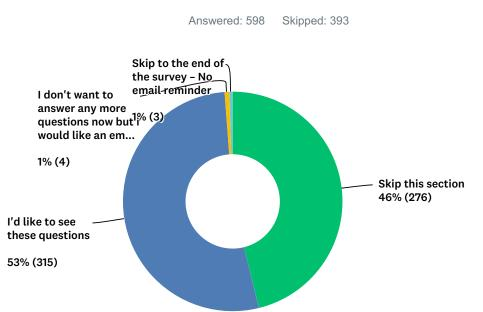
Q109 How far do you consider it reasonable for you to travel to a routine (non urgent) health or care appointment in a medical centre/ GP Practice?



Q110 How long would you be prepared to travel for specialist treatment or investigations (e.g. cancer services, heart surgery, specialist children's services, etc.) if you knew that would give you the best possible advice and care?

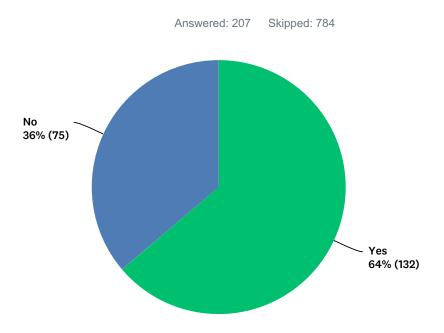


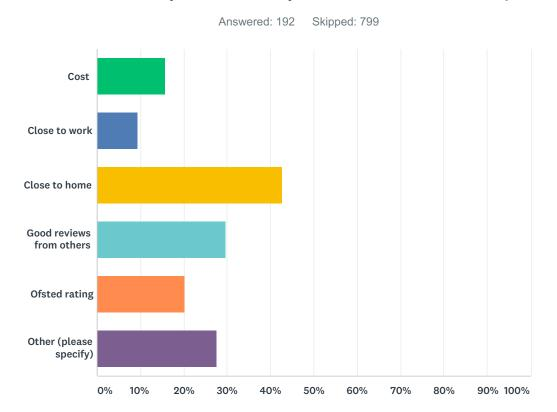
Q111 The next few questions are about the childcare available in the area, how you choose your provider and whether the childcare is sufficient in North East Lincolnshire. They are aimed towards parents with children in childcare but if you are intending to be needing childcare in the near future please feel free to take a look and answer any appropriate questions. This section should take around 3 minutes to complete. If you would prefer not to answer these questions please select skip.



ANSWER CHOICES	RESPONSES	
Skip this section	46%	276
I'd like to see these questions	53%	315
I don't want to answer any more questions now but i would like an email reminder to come back later	1%	4
Skip to the end of the survey – No email reminder	1%	3
TOTAL		598

Q112 Is the provider that you use for your childcare needs your first choice?

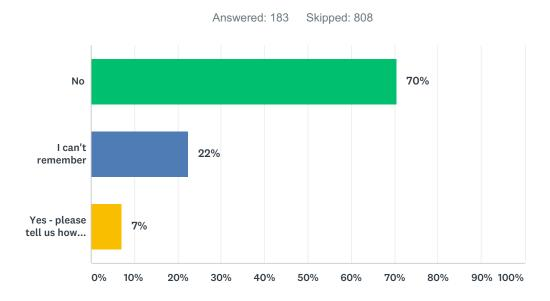




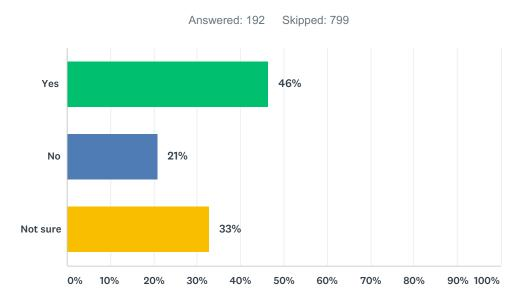
Q113 What made you choose your current childcare provider?

ANSWER CHOICES	RESPONSES	
Cost	15.63%	30
Close to work	9.38%	18
Close to home	42.71%	82
Good reviews from others	29.69%	57
Ofsted rating	20.31%	39
Other (please specify)	27.60%	53
Total Respondents: 192		

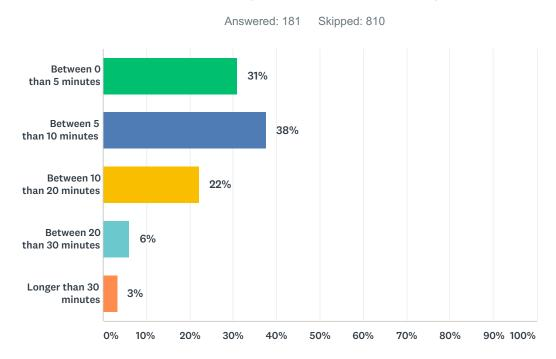
Q114 Did you have to wait for a place to become available?



Q115 If the Ofsted rating of your provider fell below "Good" would you consider moving to another provider?

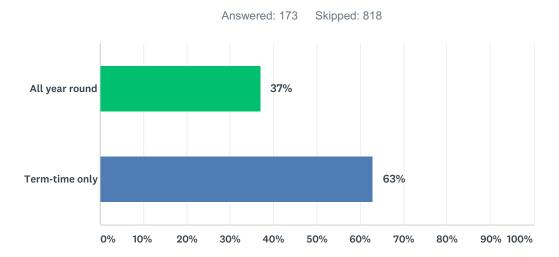


Q116 How long does it take to travel from your home or work to your childcare provider? (pick the one that is closest and answer for the transport you use most often)

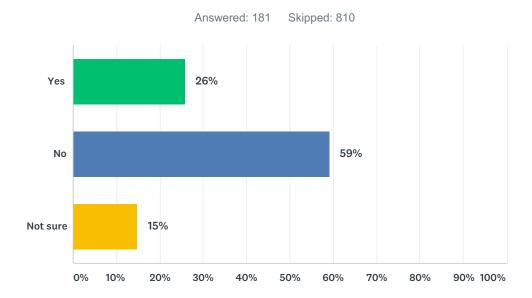


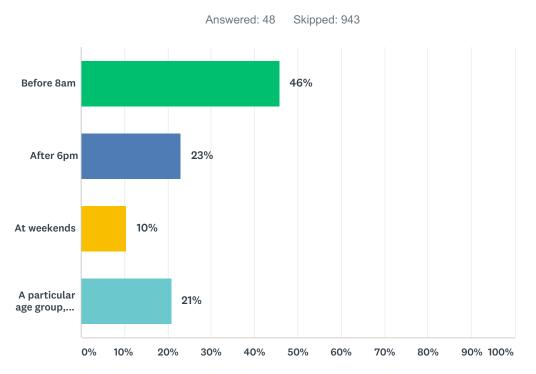
ANSWER CHOICES	RESPONSES	
Between 0 than 5 minutes	31%	56
Between 5 than 10 minutes	38%	68
Between 10 than 20 minutes	22%	40
Between 20 than 30 minutes	6%	11
Longer than 30 minutes	3%	6
TOTAL		181

Q117 Does your child attend their childcare provision all year round?



Q118 Do you feel that you need more childcare than you currently have?

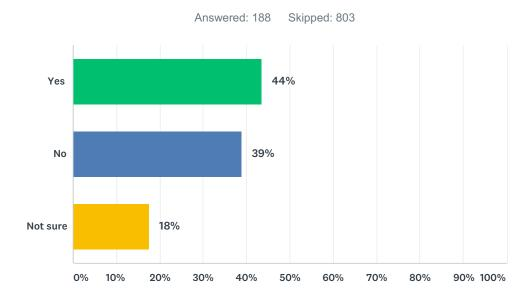




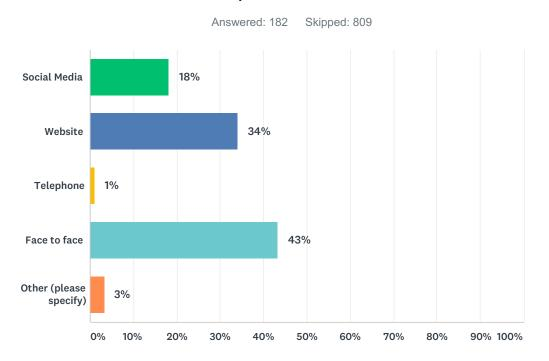
Our Place Our Future

Q119 When do you need more childcare?

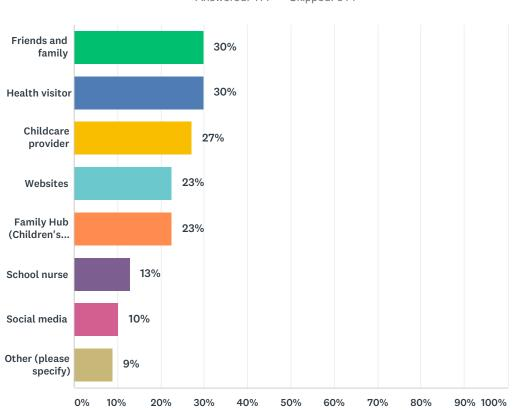
Q120 Has the cost of childcare affected your ability or decision to work?



Q121 Where would you prefer to access information about your child? This could be things like development milestones or about local childcare providers.

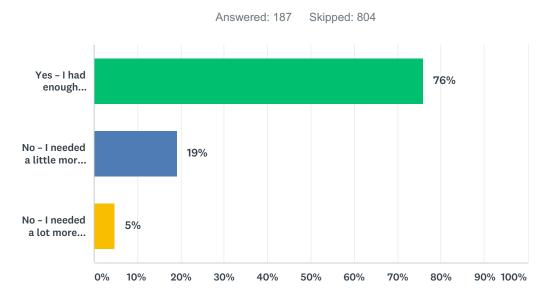


Q122 Where do you currently get your information from about your child's development? – By child development we mean things like physical and mental achievements like walking and talking.

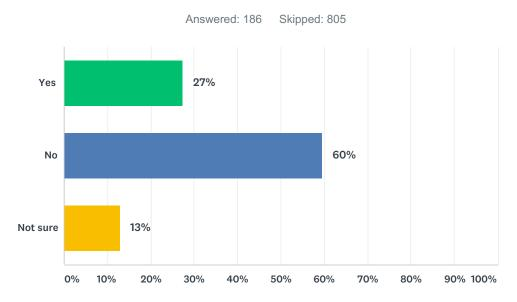


Answered: 177 Skipped: 814

Q123 We would like to understand how informed parents are about child development. Did you feel that you had as much information as you needed from pregnancy onwards?



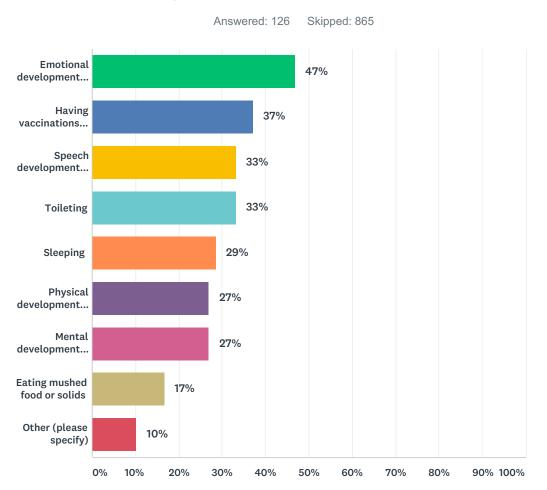
Q124 Were there any points in your child's life where you found it difficult to get the information you needed or were unsure on what stage your child should be at?



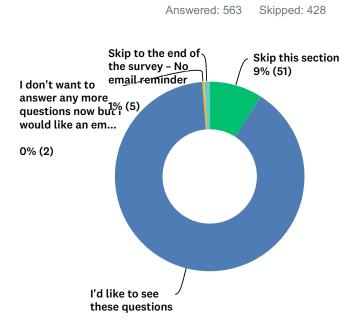
Q125 Please tell us about what you were looking for and the issues you had.

Answered: 40 Skipped: 951

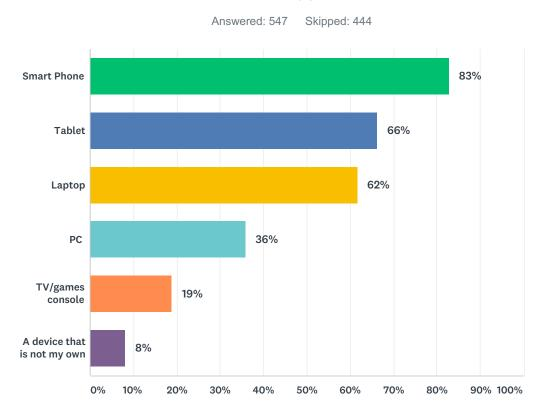
Q126 Thinking about your child's development, what kind of things would you like information on?



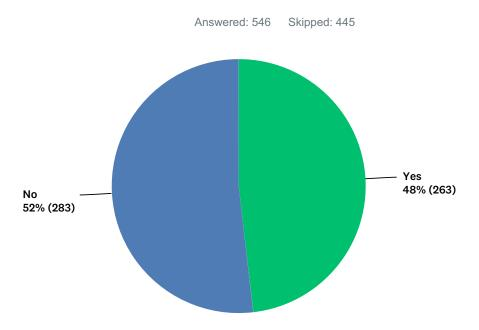
Q127 This section is about the devices you use, whether you help others access the internet and whether our websites and social media outlets meet your expectations. This section should take 1 minute to complete. If you would prefer not to answer these questions please select skip.



Q128 Which devices do you use for accessing the internet? (tick all that apply)



Q129 In the last year have you helped anyone access the internet that would not have access otherwise?



Q130 Have you ever visited the following websites and how well did they meet your expectations?

	NEVER BEEN TO THIS WEBSITE	BETTER THAN I EXPECTED	ABOUT THE SAME AS I EXPECTED	WORSE THAN I EXPECTED	DIDN'T KNOW WHAT TO EXPECT	TOTAL
Council	6% 30	12% 67	64% 346	15% 80	4% 20	543
Police	69% 362	5% 28	16% 84	6% 30	5% 24	528
CCG (health)	59% 313	6% 34	24% 129	6% 32	4% 22	530

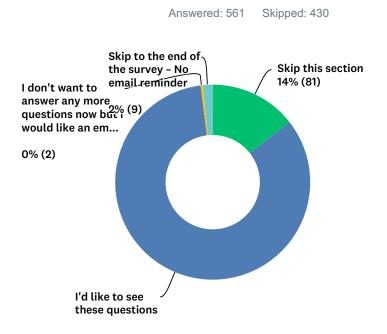
Answered: 544 Skipped: 447

Q131 Have you ever visited the following social media pages and how well did they meet your expectations?

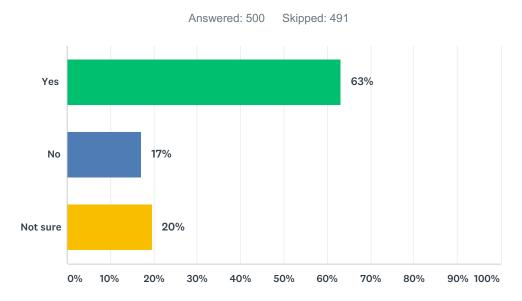
	NEVER BEEN TO THIS SOCIAL MEDIA PAGE	BETTER THAN I EXPECTED	ABOUT THE SAME AS I EXPECTED	WORSE THAN I EXPECTED	DIDN'T KNOW WHAT TO EXPECT	TOTAL
Council	42% 225	14% 73	35% 189	6% 30	3% 18	535
Police	62% 326	11% 58	21% 113	3% 15	3% 17	529
CCG (health)	78% 410	4% 19	13% 68	2% 8	4% 21	526

Answered: 537 Skipped: 454

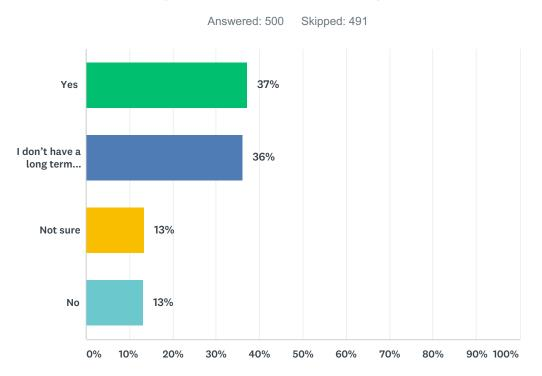
Q132 The next few questions are around apps and technology, Skype video calls with health professionals and GP online services. This section should take 2 minutes to complete. If you would prefer not to answer these questions please select skip.



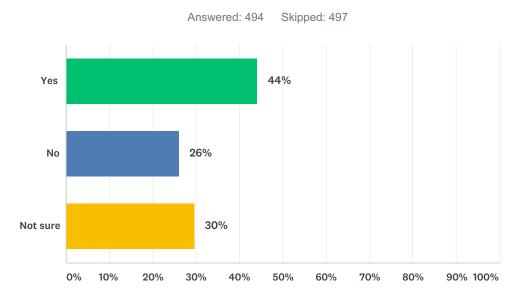
Q133 Do you feel that the use of apps and other technology may improve the quality of your care by helping you to get advice more quickly?



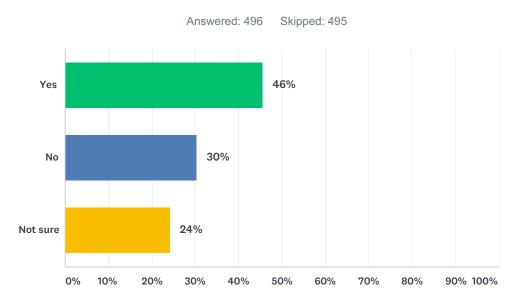
Q134 If an app for your mobile phone was available which detailed information about your condition, would you find this helpful?



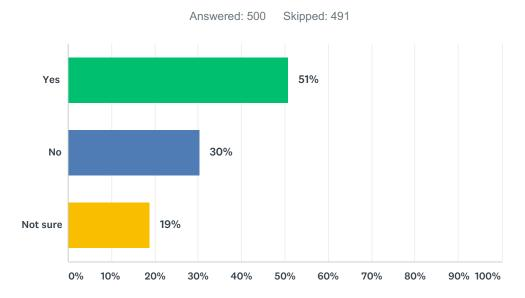
Q135 Linking to the previous questions around self-care, do you think that having the use of an app or other digital kit would help you to look after yourself more effectively?



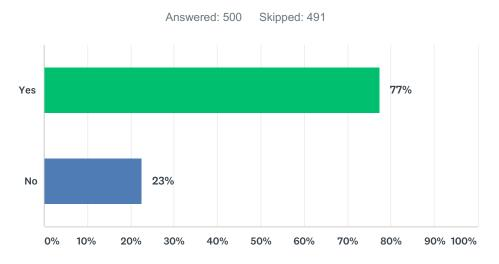
Q136 If you could have access to an app that gave you advice on diet and lifestyle, quitting smoking and general fitness and health, would you use it?



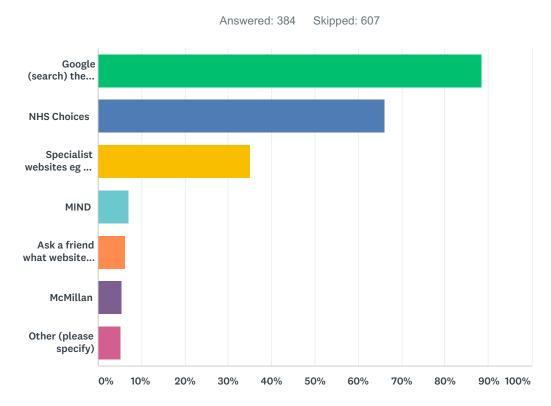
Q137 Do you think that Skype (free online video calls) could be a good way for patients to communicate with their health care professional instead of physically attending an appointment if appropriate?



Q138 Do you currently use the internet when you have concerns about your health or the health of someone you know?

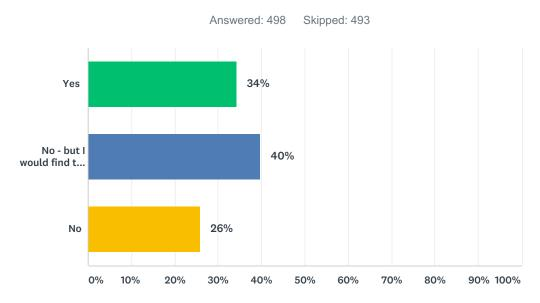


Q139 How do you use the internet? (please tick all that apply)



ANSWER CHOICES	RESPONSES	
Google (search) the symptoms	88.54%	340
NHS Choices	66.15%	254
Specialist websites eg – British Heart Foundation	35.16%	135
MIND	7.03%	27
Ask a friend what websites/ apps they use	6.25%	24
McMillan	5.47%	21
Other (please specify)	5.21%	20
Total Respondents: 384		

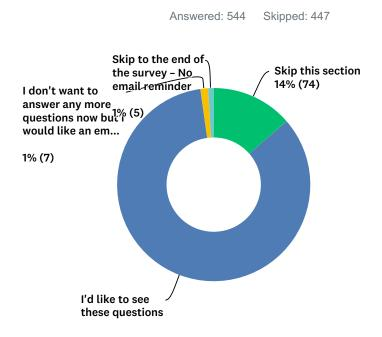
Q140 Do you currently use any online technology with your GP practice that enables you to cancel, book, change an appointment, view your recent results and order a repeat prescription?

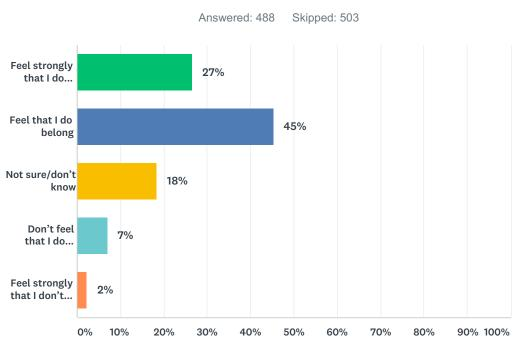


Q141 Please let us know your thoughts on the online technology for bookings, appointments, results and repeat prescriptions.

Answered: 143 Skipped: 848

Q142 This section should take around 2 minutes to complete. If you would prefer not to answer these questions please select skip.

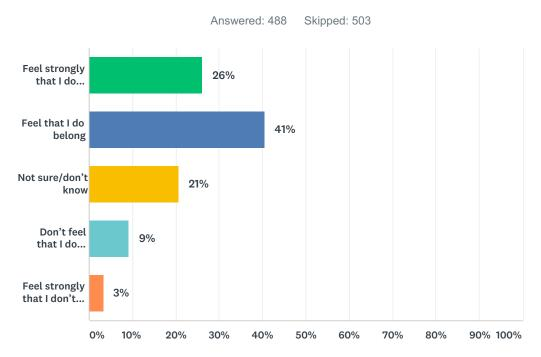




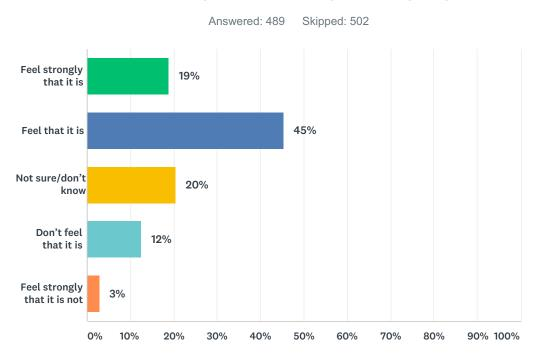
Our Place Our Future

Q143 Do you feel that you belong on your street?

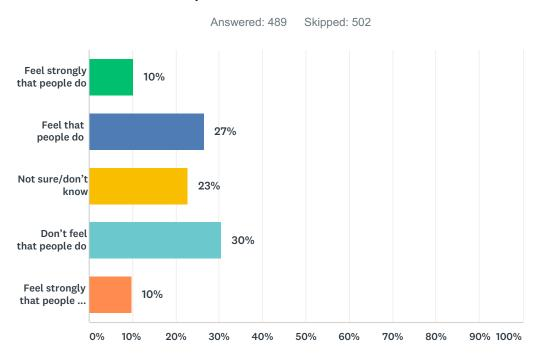




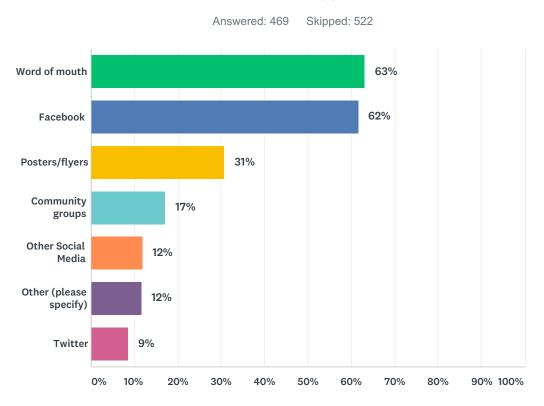
Q145 Do you feel your neighbourhood is an area where people with a mixture of backgrounds can get along together?



Q146 Do you feel that people in your neighbourhood pull together to improve the local area?



Q147 How do you find out about what's going on in your area? (tick all that apply)



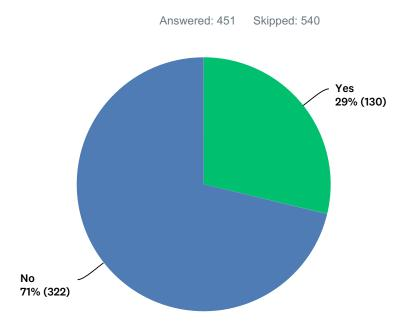
Q148 Over the last year, as an estimate, how many hours have you given unpaid help to any group(s), club(s) or organisation(s)? Please only include work that is unpaid and not for your family?

Answered: 389 Skipped: 602

Q149 Would you like to be involved in developing solutions to local issues in North East Lincolnshire. You can choose to do as little or as much as you wish. Involvement could include, email contact, attending meetings, developing campaigns, raising awareness or working with professionals. Please provide your email address and we will inform you when opportunities arise.

Answered: 168 Skipped: 823

Q150 Would you like to find out about local volunteering opportunities?



Q151 Please leave your email address for an email reminder to return to complete other sections. We will send you no more than 4 reminders

Answered: 62 Skipped: 929

Q152 Please select the section you wish to return to. (please select the first one you are interested in from the list as it is difficult to go back.

Answered: 26 Skipped: 965